

NCUSIF and TCCUSF Quarterly Statistics June 30, 2012

Mary Ann Woodson Chief Financial Officer National Credit Union Administration

AGENDA

- I. NCUSIF
- II. TCCUSF

7/24/2012

(Preliminary & Unaudited)

2

NCUSIF Revenue and Expense June 30, 2012

(In Millions)

	Qu	Quarter Ending June - 2012		YTD		YTD		
	1	Actual		Budgeted		Actual	В	udgeted
Gross Income:								
Investment Income	\$	52.5	\$	53.2	\$	106.2	\$	106.4
Other Income		1.0		1.2		1.9		2.5
Less Expenses:								
Operating Expense		34.6		36.1		66.4		72.2
Insurance Loss Expense		32.3		-		36.2		-
Net Income (Loss)	\$	(13.4)	\$	18.3	\$	5.5	\$	36.7

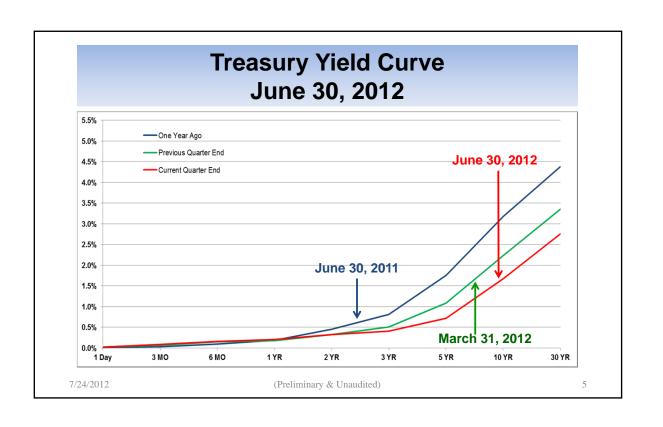
7/24/2012 (Preliminary & Unaudited)

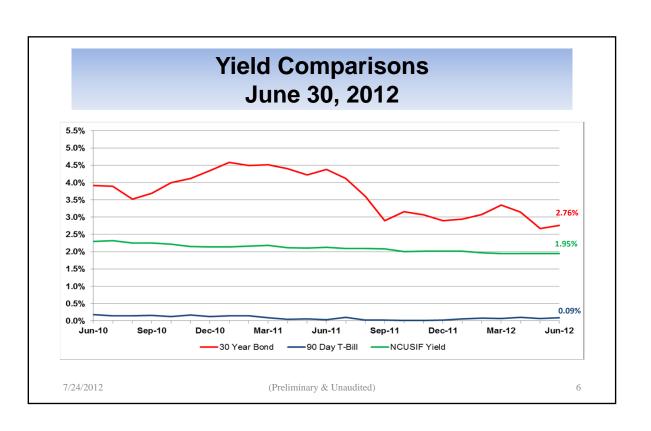
NCUSIF Insurance Loss Expense And Changes to the Reserves June 30, 2012

(In Millions)

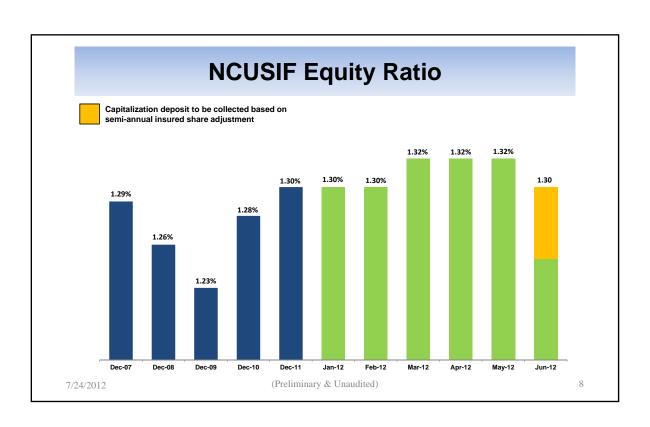
	Quarter E	YTD		
Beginning Reserve Balance	\$	609.3	\$	606.6
Insurance Loss Expense		32.3		36.2
Less Charges for Assisted Mergers		(0.1)		(1.3)
Less Transfer to AMAC		-		-
Less Transfer to Allowance		-		-
Ending Reserve Balance	\$	641.5	\$	641.5

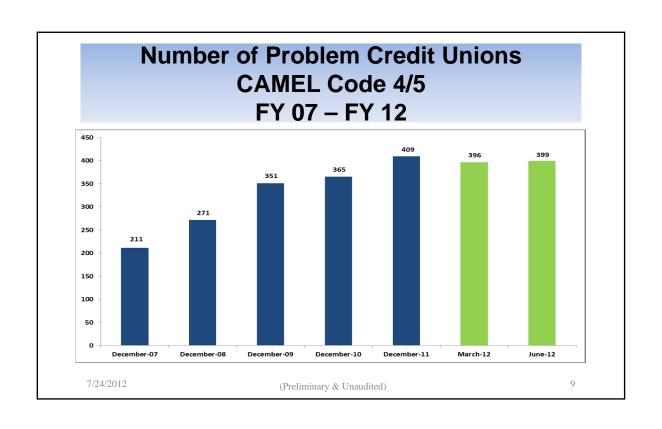
7/24/2012 (Preliminary & Unaudited)

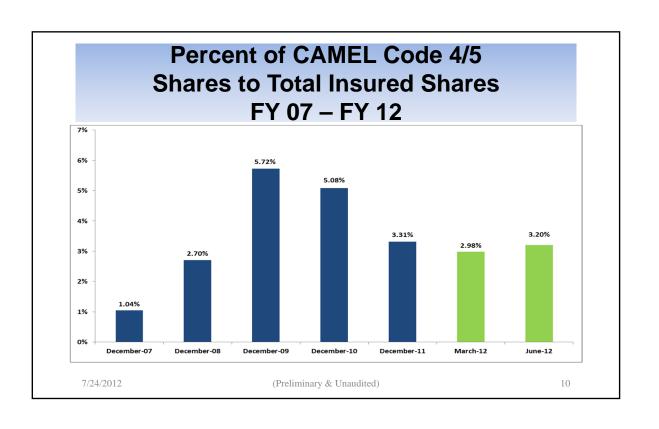


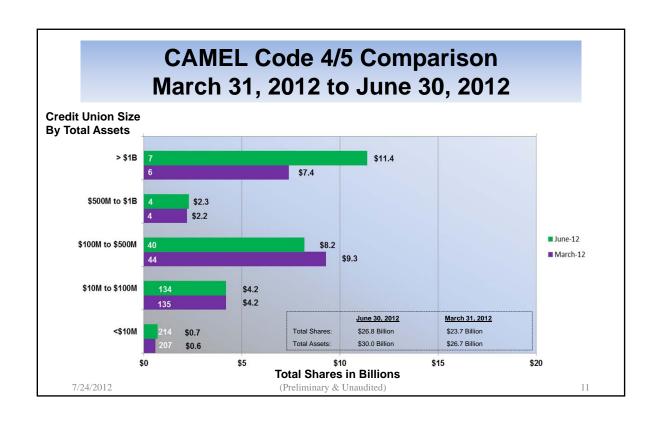


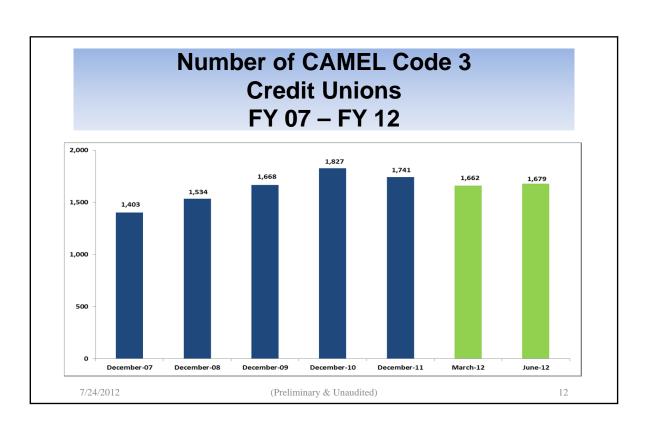


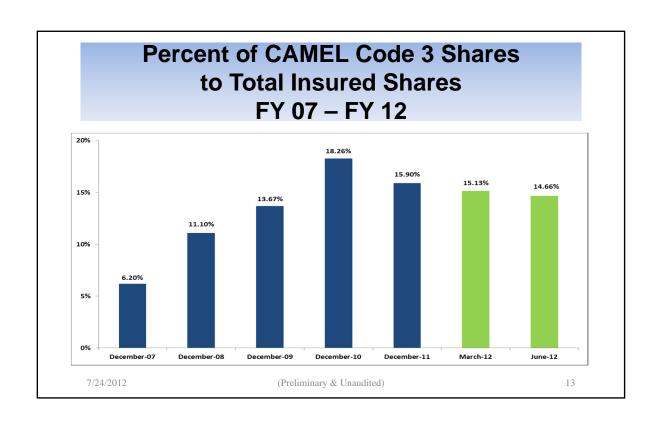


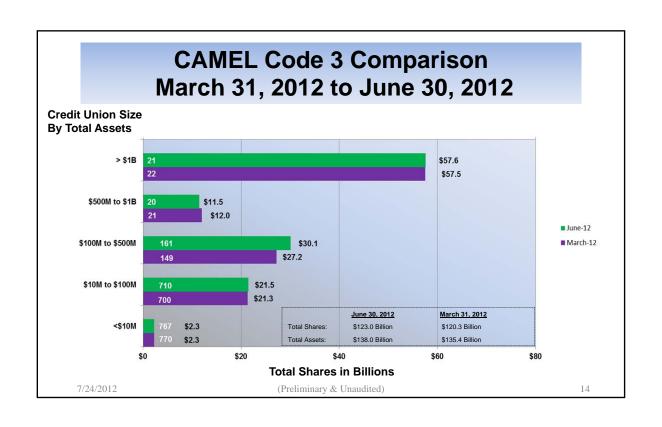


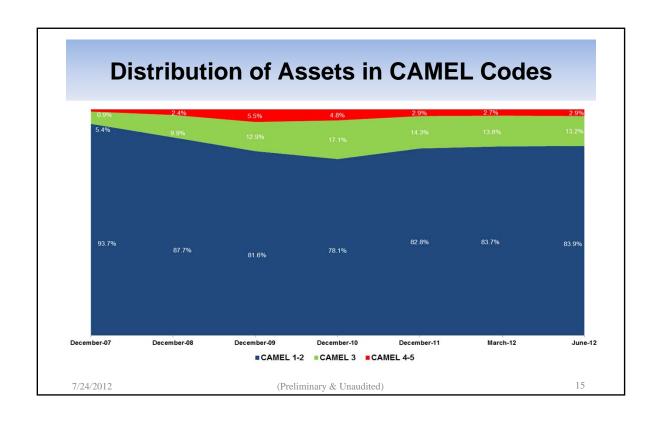


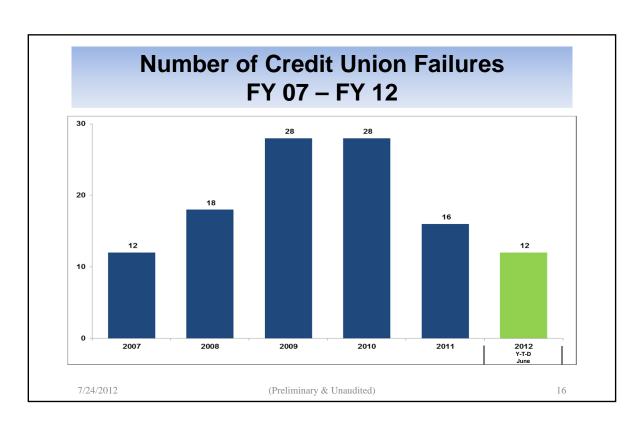












As of June 30, 2012 ASSETS INTRAGOVERNMENTAL Fund Balance with Treasury Investments, Net U.S. Treasury Securities Accounts Receivable - Due from NCUSIF Total Intragovernmental Assets PUBLIC Accounts Receivable - Guarantee Fee on Temporary Corporate Credit Union Liquidity Guarantee Program Accounts Receivable - Guarantee Fee on NCUA Guaranteed Notes Other - Receivable from Asset Management Estates, Net Total Public Assets TOTAL ASSETS	\$ \$ \$	999 323,310 66 324,374 432 4,329 638,108 642,869 967,243		1,174 605,920 558 607,652 446 4,543 644,545
INTRAGOVERNMENTAL Fund Balance with Treasury Investments, Net U.S. Treasury Securities Accounts Receivable - Due from NCUSIF Total Intragovernmental Assets PUBLIC Accounts Receivable - Guarantee Fee on Temporary Corporate Credit Union Liquidity Guarantee Program Accounts Receivable - Guarantee Fee on NCUA Guaranteed Notes Other - Receivable from Asset Management Estates, Net Total Public Assets	\$	999 323,310 65 324,374 432 4,329 638,108 642,869	\$	1,174 605,920 558 607,652 446 4,543 644,545
INTRAGOVERNMENTAL Fund Balance with Treasury Investments, Net U.S. Treasury Securities Accounts Receivable - Due from NCUSIF Total Intragovernmental Assets PUBLIC Accounts Receivable - Guarantee Fee on Temporary Corporate Credit Union Liquidity Guarantee Program Accounts Receivable - Guarantee Fee on NCUA Guaranteed Notes Other - Receivable from Asset Management Estates, Net Total Public Assets		323,310 65 324,374 432 4,329 638,108 642,869		605,920 558 607,652 446 4,543 644,545
Fund Balance with Treasury Investments, Net U.S. Treasury Securities Accounts Receivable - Due from NCUSIF Total Intragovernmental Assets PUBLIC Accounts Receivable - Guarantee Fee on Temporary Corporate Credit Union Liquidity Guarantee Program Accounts Receivable - Guarantee Fee on NCUA Guaranteed Notes Other - Receivable from Asset Management Estates, Net Total Public Assets		323,310 65 324,374 432 4,329 638,108 642,869		605,920 558 607,652 446 4,543 644,545
Investments, Net U.S. Treasury Securities Accounts Receivable - Due from NCUSIF Total Intragovernmental Assets PUBLIC Accounts Receivable - Guarantee Fee on Temporary Corporate Credit Union Liquidity Guarantee Program Accounts Receivable - Guarantee Fee on NCUA Guaranteed Notes Other - Receivable from Asset Management Estates, Net Total Public Assets		323,310 65 324,374 432 4,329 638,108 642,869		605,920 558 607,652 446 4,543 644,545
Accounts Receivable - Due from NCUSIF Total Intragovernmental Assets PUBLIC Accounts Receivable - Guarantee Fee on Temporary Corporate Credit Union Liquidity Guarantee Program Accounts Receivable - Guarantee Fee on NCUA Guarantee Hee on NCUA Guarantee Ototes Other - Receivable from Asset Management Estates, Net Total Public Assets	\$	432 4,329 638,108 642,869		558 607,652 446 4,543 644,545
Total Intragovernmental Assets PUBLIC Accounts Receivable - Guarantee Fee on Temporary Corporate Credit Union Liquidity Guarantee Program Accounts Receivable - Guarantee Fee on NCUA Guaranteed Notes Other - Receivable from Asset Management Estates, Net Total Public Assets	\$	324,374 432 4,329 638,108 642,869		607,652 446 4,543 644,545
PUBLIC Accounts Receivable - Guarantee Fee on Temporary Corporate Credit Union Liquidity Guarantee Program Accounts Receivable - Guarantee Fee on NCUA Guaranteed Notes Other - Receivable from Asset Management Estates, Net Total Public Assets	\$	432 4,329 638,108 642,869		446 4,543 644,545
Accounts Receivable - Guarantee Fee on Temporary Corporate Credit Union Liquidity Guarantee Program Accounts Receivable - Guarantee Fee on NCUA Guaranteed Notes Other - Receivable from Asset Management Estates, Net Total Public Assets	\$	4,329 638,108 642,869		4,543 644,545
Temporary Corporate Credit Union Liquidity Guarantee Program Accounts Receivable - Guarantee Fee on NCUA Guaranteed Notes Other - Receivable from Asset Management Estates, Net Total Public Assets	\$	4,329 638,108 642,869		4,543 644,545
Accounts Receivable - Guarantee Fee on NCUA Guaranteed Notes Other - Receivable from Asset Management Estates, Net Total Public Assets	\$	4,329 638,108 642,869		4,543 644,545
NCUA Guaranteed Notes Other - Receivable from Asset Management Estates, Net Total Public Assets	\$	638,108 642,869		644,545
Other - Receivable from Asset Management Estates, Net Total Public Assets	\$	638,108 642,869		644,545
Total Public Assets	\$	642,869		
	\$			
	-		\$	1,257,186
LIABILITIES				
INTRAGOVERNMENTAL				
Accounts Payable - Due to the NCUSIF	\$	69	\$	252
Accounts Payable - Due to the NCUA Operating Fund	Ф	119	Ф	252
Debt - Borrowings from the U.S. Treasury		3,200,000		3.500.000
Other - Interest Payable to the U.S. Treasury		84		3,913
Total Intragovernmental Liabilities	-	3,200,272		3,504,165
PUBLIC				
Accounts Payable		1,209		222
Accounts Payable - Asset Management Estates				3,831 712
Other Liabilities Other - Insurance and Guarantee Program Liabilities (Reserves)		2,893,065		712 2,893,065
Outer - insurance and Guarantee Frogram Clabilities (Reserves) Total Public Liabilities	-	2,893,065	-	2,893,065
TOTAL LIABILITIES	-	6,094,546	-	6,401,995
TOTAL EIABILITIES		0,034,340		0,401,333
NET POSITION		(5.407.000)		(5.4.4.600)
Cumulative Result of Operations Total Net Position		(5,127,303) (5,127,303)		(5,144,809) (5,144,809)
TOTAL LIABILITIES AND NET POSITION	\$	967,243	\$	1,257,186

	For the Period Ended June 30, 2012 (D				llars in Thousands)		
		Quarter Ended June 30, 2012		CY to Date 2012			
GROSS COSTS							
Insurance Loss Expense		\$	-	\$	(88,511)		
Interest Expense on Borrowings			1,349		2,810		
Administrative Expenses			2,887		3,418		
Total Gross Costs			4,236		(82,283)		
LESS EARNED REVENUES							
Guarantee Fee Revenue - NCUA Guara	anteed Notes		(20,377)		(41,798)		
Guarantee Fee Revenue - Temporary C	orporate Credit Union						
Liquidity Guarantee Program			(1,309)		(2,618)		
Interest Revenue - Investments			(56)		(103)		
Total Earned Revenues			(21,742)		(44,519)		
TOTAL COST/(INCOME) FROM OPERAT	TIONS	\$	(17,506)	\$	(126,802)		
7/24/2012	(Preliminary & Unaudited)				18		



This presentation is available to the public at:

http://www.ncua.gov/DataApps/Pages/SI-Reports.aspx

Audited 2011 TCCUSF Financial Statements: http://go.usa.gov/vJu

7/24/2012 (Preliminary & Unaudited) 19