

# NCUSIF and TCCUSF Quarterly Statistics March 31, 2012

Mary Ann Woodson Chief Financial Officer National Credit Union Administration

## **AGENDA**

- I. NCUSIF
- II. TCCUSF

5/23/2012

(Preliminary & Unaudited)

# NCUSIF Revenue and Expense March 31, 2012

### (In Millions)

	Quarter En	Annual	
	Actual	Budgeted	Budget
Gross Income:			
Investment Income	\$ 53.7	\$ 53.2	\$ 212.8
Other Income	0.9	1.3	5.0
Less Expenses:			
Operating Expense	31.8	36.1	144.8
Insurance Loss Expense	3.9	-	-
Net Income (Loss)	\$ 18.9	\$ 18.4	\$ 73.0

5/23/2012

(Preliminary & Unaudited)

# nse

# Insurance Loss Expense And Changes to the Reserves March 31, 2012

**NCUSIF** 

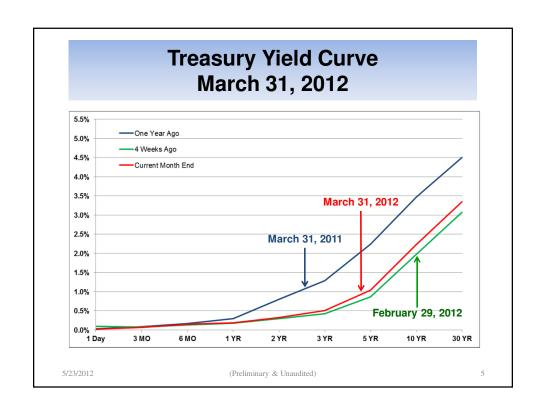
(In Millions)

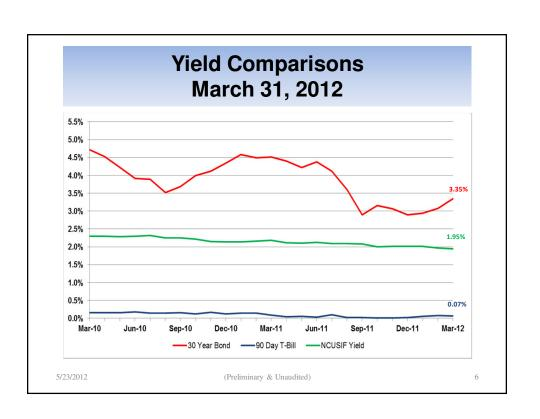
	Quarter Ended Mar.31		YTD	
Beginning Reserve Balance	\$	606.6	\$	606.6
Insurance Loss Expense		3.9		3.9
Less Charges for Assisted Mergers		(1.2)		(1.2)
Less Transfer to AMAC		•		
Less Transfer to Allowance		•		
Ending Reserve Balance	\$	609.3	\$	609.3

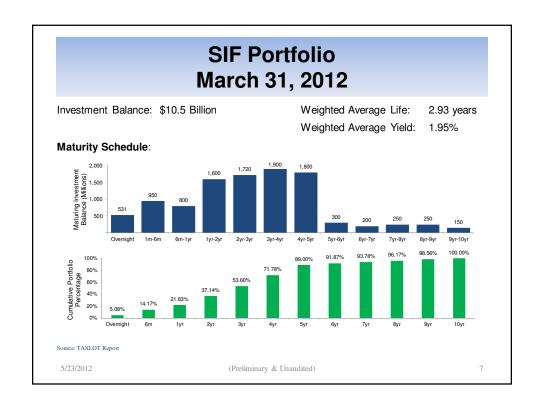
5/23/2012

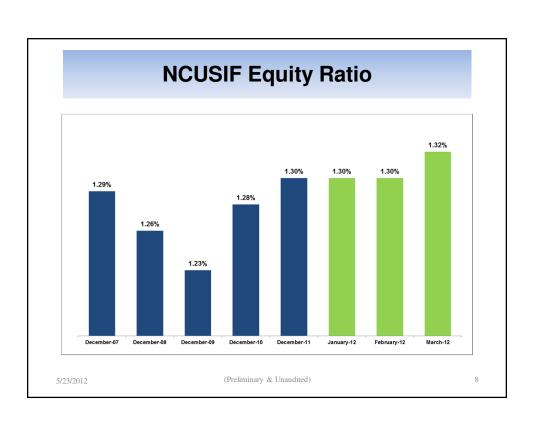
(Preliminary & Unaudited)

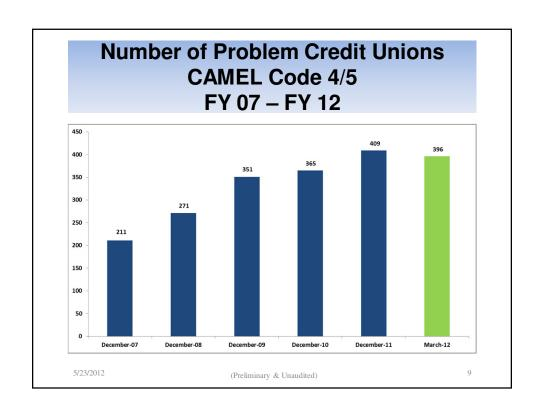
4

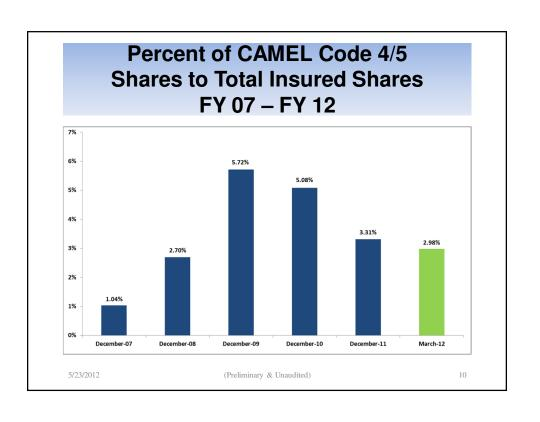


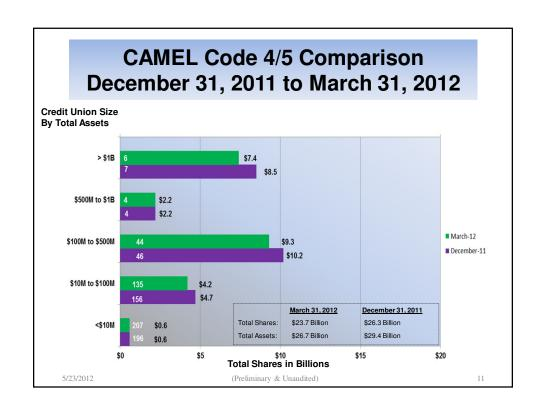


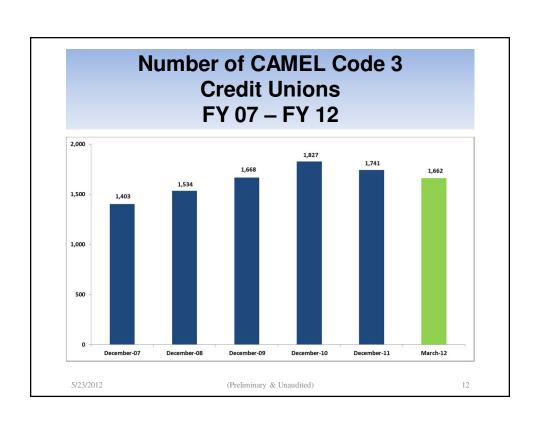


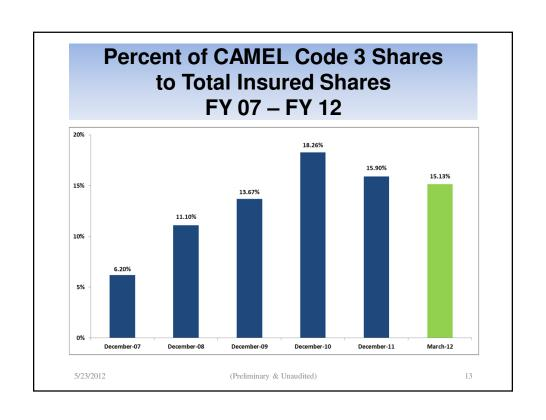


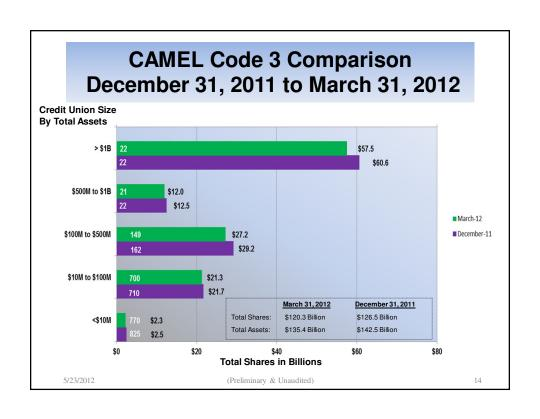


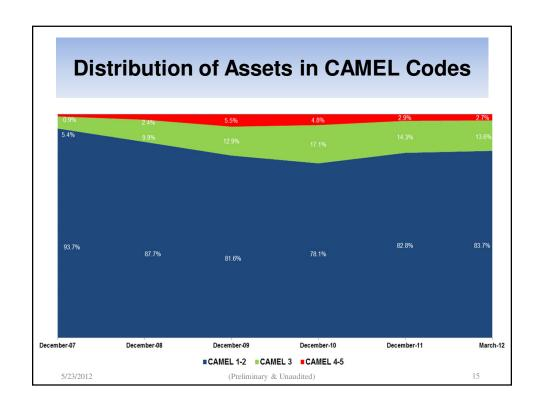


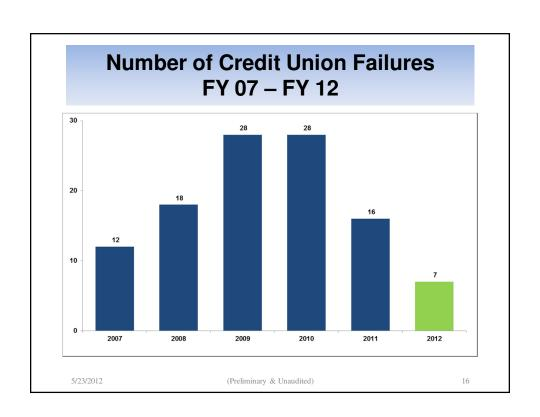












TEMPORARY CORPORATE CREDIT UNION STABILIZATION FUND PRELIMINARY & UNAUDITED BALANCE SHEETS As of March 31, 2012						
	March 2012		December 2011			
ASSETS						
INTRAGOVERNMENTAL						
Fund Balance with Treasury	\$	1,173,681	\$			
Investments, Net - U.S. Treasury Securities		605,920,076		337,619,047		
Accounts Receivable - Due from the NCUSIF Other - Distribution Receivable from the NCUSIF		-		079 641 465		
				278,641,465		
Total Intragovernmental Assets		607,093,757		616,260,512		
PUBLIC Consider Description Assessment						
Accounts Receivable - Special Premium Assessments from Insured Credit Unions, Net				92.798		
Accounts Receivable - Guarantee Fee on Temporary		-		92,798		
Corporate Credit Union Liquidity Guarantee Program, Net		445.891		445.891		
Accounts Receivable - Guarantee Fee on NCUA		*******		440,001		
Guaranteeed Notes, Net		4,542,515		4,114,069		
Other - Receivables from Asset Management Estates (AMEs), Net		876,846,448		900,000,000		
Total Public Assets		881,834,854		904,652,758		
TOTAL ASSETS	\$	1,488,928,611	\$	1,520,913,270		
LIABILITIES						
INTRAGOVERNMENTAL						
Accounts Payable - Due to the NCUSIF	\$	-	\$	2,327		
Debt - Borrowings from U.S. Treasury		3,500,000,000		3,500,000,000		
Other - Payable to U.S. Treasury		3,913,118		55,384,107		
Total Intragovernmental Liabilities		3,503,913,118		3,555,386,434		
PUBLIC						
Accounts Payable		222,222		1,219,551		
Other - Insurance and Guarantee Program Liabilities		3,200,000,000		3,200,000,000		
Total Public Liabilities		3,200,222,222		3,201,219,551		
TOTAL LIABILITIES		6,704,135,340		6,756,605,985		
NET POSITION						
Cumulative Results of Operations		(5,215,206,729)		(5,235,692,715)		
Total Net Position	-	(5,215,206,729)		(5,235,692,715)		
Total No. 1 Conton	-	(3,213,200,729)		(3,233,032,715)		
TOTAL LIABILITIES AND NET POSITION	\$	1,488,928,611	\$	1,520,913,270		
5/23/2012 (Preliminary & Un	124 . 1			17		

#### TEMPORARY CORPORATE CREDIT UNION STABILIZATION FUND

#### PRELIMINARY & UNAUDITED STATEMENTS OF NET COST For the Quarter Ended March 31, 2012

	For the Quarter Ended March 2012	2012 YTD	
GROSS COSTS			
Insurance Loss Expense	\$ -	\$ -	
Interest Expense on Borrowings	1,435,864	1,435,864	
Administrative Expenses	556,004	556,004	
Total Gross Costs	1,991,868	1,991,868	
LESS EXCHANGE REVENUES			
Special Premium Revenue	901	901	
Interest Revenue - Investments	(46,935)	(46,935)	
Guaranty Fee Revenue - TCCULGP	(1,308,905)	(1,308,905)	
Guaranty Fee Revenue - NGNs	(21,420,693)	(21,420,693)	
Total Earned Revenues	(22,775,632)	(22,775,632)	
TOTAL NET COST/(INCOME) OF OPERATIONS	(20,783,764)	(20,783,764)	

5/23/2012 (Preliminary & Unaudited)



# This presentation is available to the public at:

## www.ncua.gov

By clicking

**About NCUA** 

Then clicking

**Share Insurance Fund** 

Then clicking Share Insurance Reports and Statements

or

http://www.ncua.gov/DataApps/Pages/SI-Reports.aspx

5/23/2012

(Preliminary & Unaudited)

19