

# NCUSIF and TCCUSF Statistics

September 30, 2011 (Preliminary/Unaudited)

Mary Ann Woodson Chief Financial Officer National Credit Union Administration

#### **AGENDA**

- I. NCUSIF
- II. TCCUSF

10/26/2011

Preliminary & subject to change

2

# **NCUSIF Revenue and Expense** September 30, 2011 (Preliminary & Unaudited)

(In Millions)

	September 2011			YTD		YTD	
	Actual		Budgeted		Actual	Bu	dgeted
Gross Income:							
Investment Income	\$ 18.4	\$	19.1	\$	170.6	\$	171.9
Other Income					0.3		0.2
Less Expenses:							
Operating Expense	14.6		12.1		100.3		104.6
Insurance Loss Expense	0.2		54.2		(160.1)		487.5
Net Income (Loss)	\$ 3.6	\$	(47.2)	\$	230.7	\$	(420.0)

10/26/2011

Preliminary & subject to change

3

## **NCUSIF Insurance Loss Expense And Changes to the Reserves September 30, 2011**

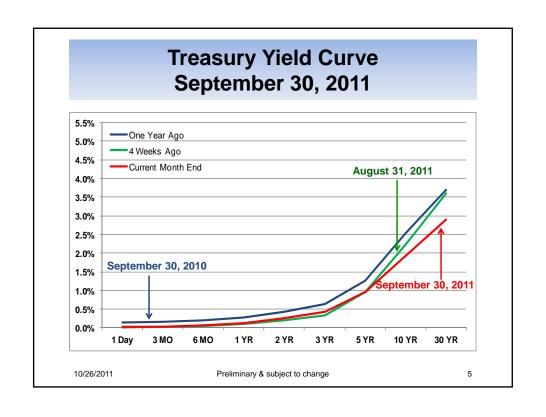
(Preliminary & Unaudited)

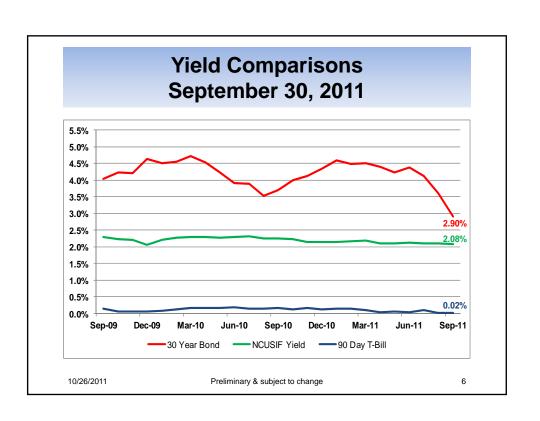
(In Millions)

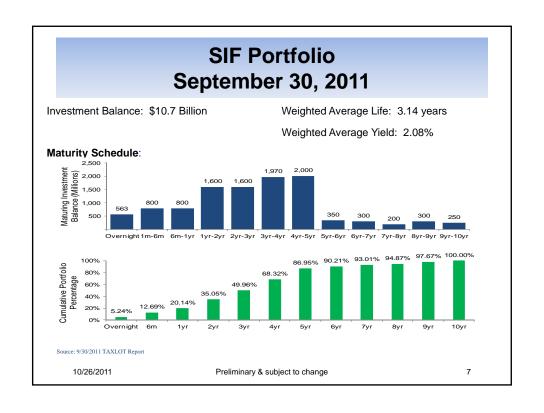
	Sep	tember 2011	YTD
Beginning Reserve Balance	\$	1,000.0	\$ 1,225.2
Insurance Loss Expense		0.2	(160.1)
Less Charges for Assisted Mergers		-	1.2
Less Transfer to AMAC		1.7	65.4
Ending Reserve Balance	\$	998.5	\$ 998.5

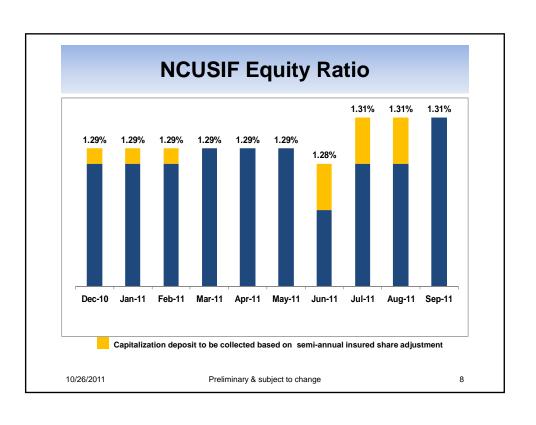
10/26/2011

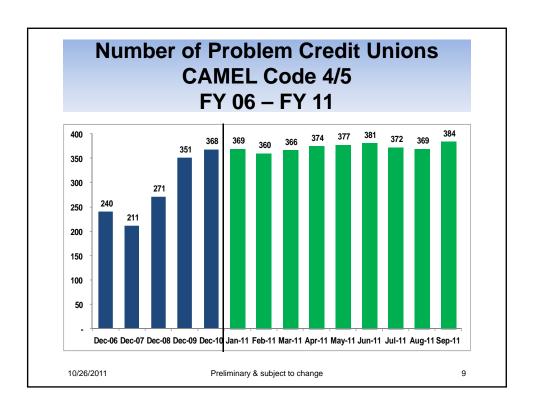
Preliminary & subject to change

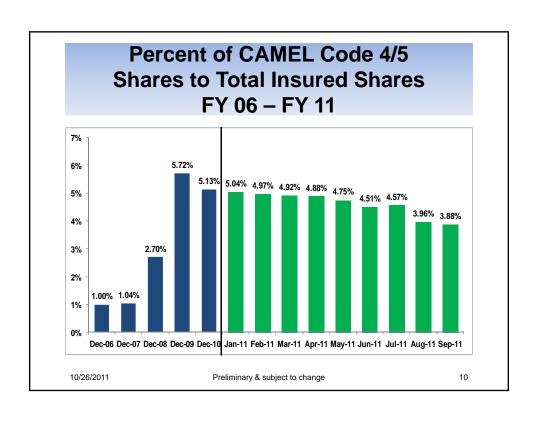


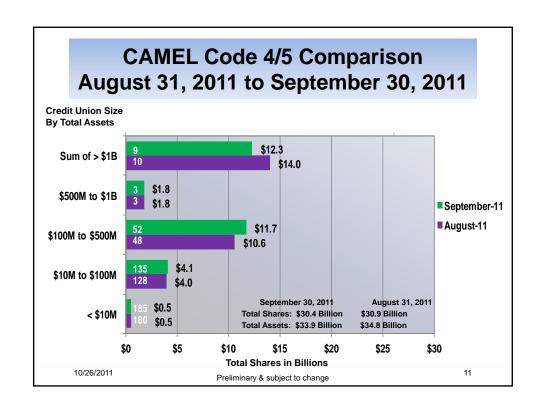


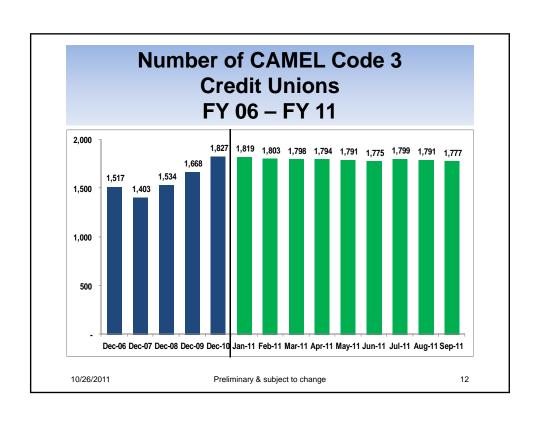


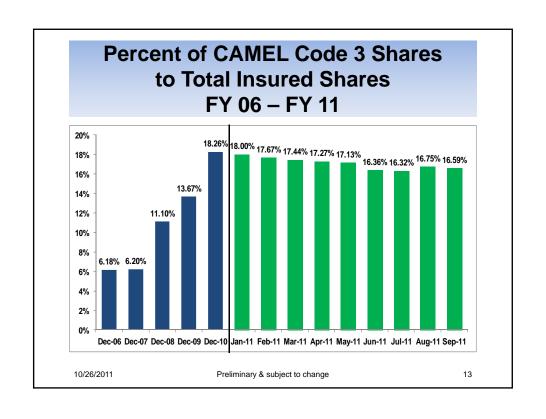


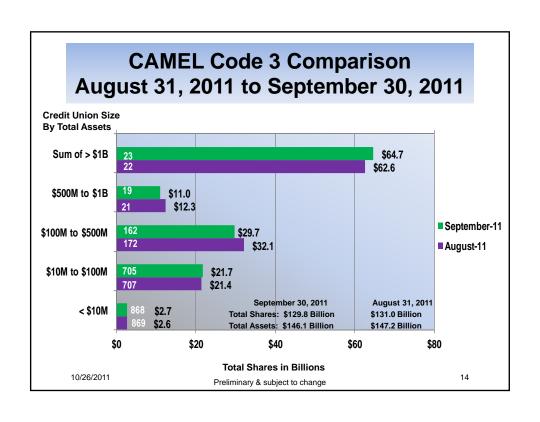


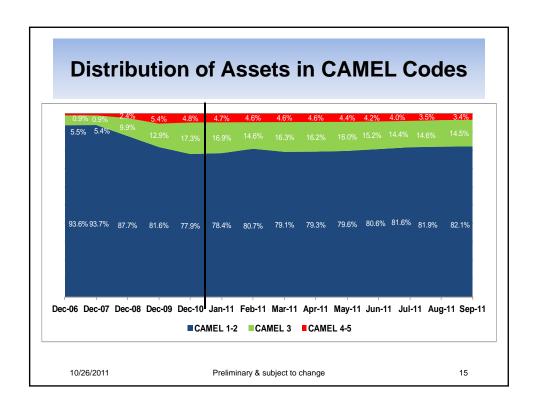


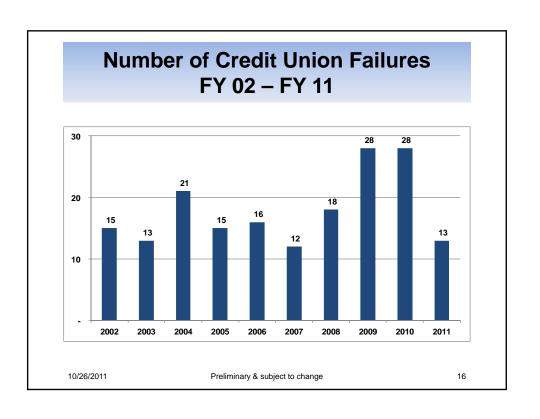












	UNAUDITED   September 3	BALANCE SHEETS 0, 2011			
ASSETS	Se	ptember 2011	August 2011		
INTRAGOVERNMENTAL					
Fund Balance with Treasury	\$	10,952,716	\$	500,000	
Accounts Receivable - Due from SIF		7,311,391			
Investments in U.S. Treasury Securities, Net		2,186,462,163		382,060,902	
Total Intragovernmental Assets		2,204,726,270		382,560,902	
PUBLIC					
Accounts Receivable - Special Premium Assessment	155,326,841			-	
Accounts Receivable - Due from AMEs		5,674,398,957		5,682,388,677	
Total Public Assets		5,829,725,798		5,682,388,677	
TOTAL ASSETS	\$	8,034,452,068	\$	6,064,949,579	
LIABILITIES INTRAGOVERNMENTAL Debt - Borrowings from U.S. Treasury Other - Accrued Interest Payable to U.S. Treasury	\$	3,500,000,000 1,025,615	\$	3,500,000,000 553,767	
Total Intragovernmental Liabilities		3,501,025,615		3,500,553,767	
PUBLIC					
Reserve for TCCUSGP		6,365,500,000		6,365,500,000	
Accounts Payable		2,142,185,106		2,140,836,310	
Total Public Liabilities		8,507,685,106		8,506,336,310	
TOTAL LIABILITIES		12,008,710,721		12,006,890,077	
NET POSITION					
Cumulative Results of Operations		(3,974,258,653)		(5,941,940,498)	
Total Net Position		(3,974,258,653)		(5,941,940,498)	
TOTAL LIABILITIES AND NET POSITION	\$	8,034,452,068	\$	6,064,949,579	

#### TEMPORARY CORPORATE CREDIT UNION STABILIZATION FUND

#### PRELIMINARY & UNAUDITED STATEMENTS OF NET COST For the Period Ending September 30, 2011

	For the Period of September 2011		 he Period of Igust 2011	2011 YTD		
GROSS COSTS						
Interest Expense on Borrowings	\$	474,658	\$ 490,479	\$	1,025,615	
Operating Expense		1,687,961	435,963		5,912,323	
Total Gross Costs		2,162,619	 926,442	_	6,937,938	
LESS EARNED REVENUES						
Special Premium Assessment		1,956,333,740	-		1,956,331,913	
Interest Revenue - Investments		2,162	39,032		186,278	
Guaranty Fee Revenue - TCCULGP		1,211,659	615,754		5,422,649	
Guaranty Fee Revenue - NGNs		12,294,092	7,645,269		60,873,257	
Total Earned Revenues		1,969,841,653	8,300,055	_	2,022,814,097	
TOTAL NET COST OF OPERATIONS	\$	(1,967,679,034)	\$ (7,373,613)	\$	(2,015,876,159	

Preliminary & subject to change

10/26/2011

9

18



# This presentation is available to the public at:

### www.ncua.gov

Then clicking Then clicking NCUSIF Information
NCUSIF Statements

10/26/2011

Preliminary & subject to change

19