

NCUSIF and TCCUSF Statistics August 31, 2011 (Preliminary/Unaudited)

Mary Ann Woodson
Chief Financial Officer
National Credit Union Administration

AGENDA

I. NCUSIF

II. TCCUSF

NCUSIF Revenue and Expense August 31, 2011

(Preliminary & Unaudited)

(In Millions)

	August 2011				YTD		YTD	
	Actual		Budgeted		Actual		Budgeted	
Gross Income:								
Investment Income	\$ 19.0	\$	19.1	\$	152.2	\$	152.8	
Other Income	0.1		-		0.3		0.2	
Less Expenses:								
Operating Expense	11.5		12.1		85.7		92.5	
Insurance Loss Expense	3.2		54.2		(160.3)		433.3	
Net Income (Loss)	\$ 4.4	\$	(47.2)	\$	227.1	\$	(372.8)	

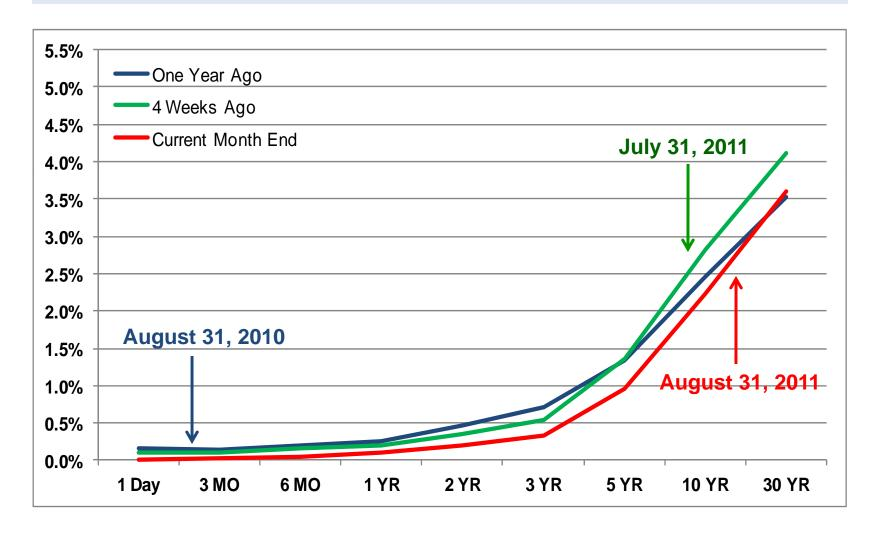
Insurance Loss Expense And Changes to the Reserves August 31, 2011

(Preliminary & Unaudited)

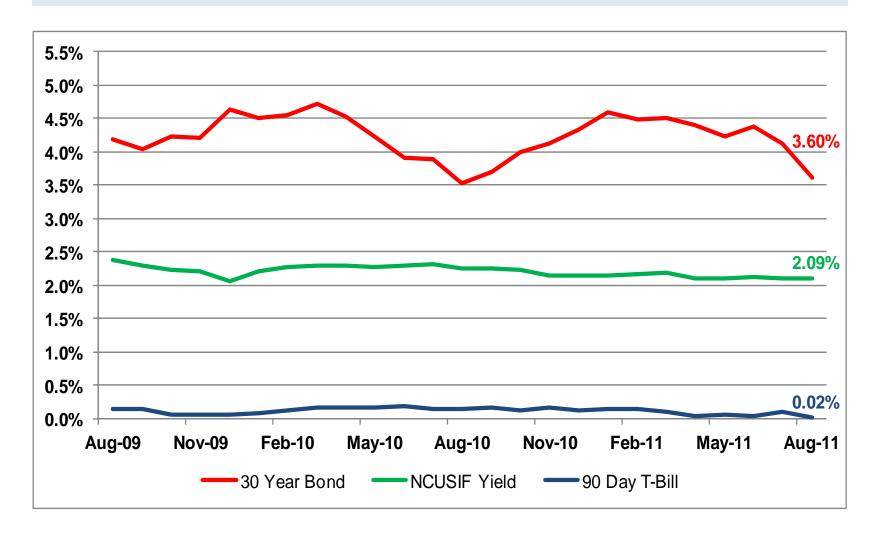
(In Millions)

	Au	gust 2011	YTD		
Beginning Reserve Balance	\$	996.8	\$	1,225.2	
Insurance Loss Expense		3.2		(160.3)	
Less Charges for Assisted Mergers		•		1.2	
Less Transfer to AMAC		•		63.7	
Ending Reserve Balance	\$	1,000.0	\$	1,000.0	

Treasury Yield Curve August 31, 2011



Yield Comparisons August 31, 2011



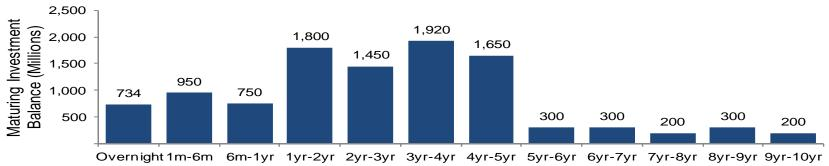
SIF Portfolio August 31, 2011

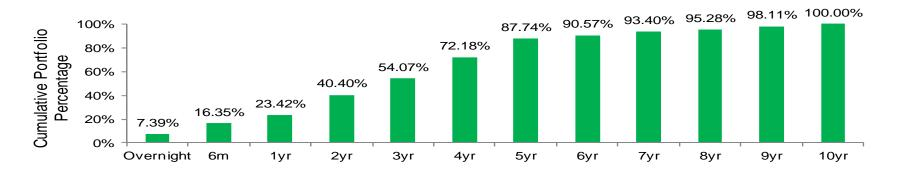
Investment Balance: \$10.6 Billion

Weighted Average Life: 2.90 years

Weighted Average Yield: 2.09%

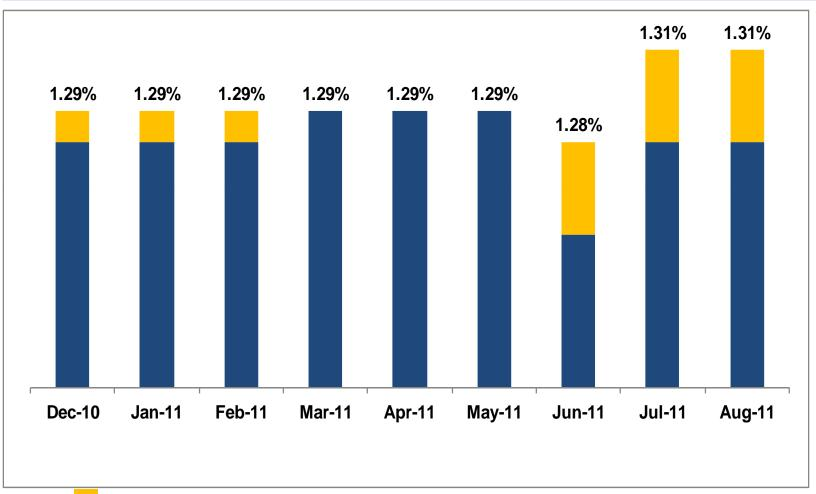
Maturity Schedule:





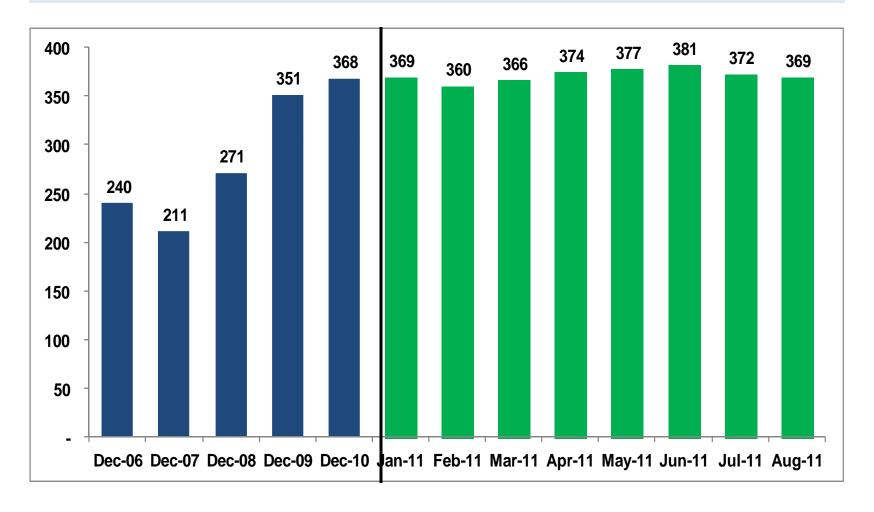
Source: 8/31/2011 TAXLOT Report

NCUSIF Equity Ratio

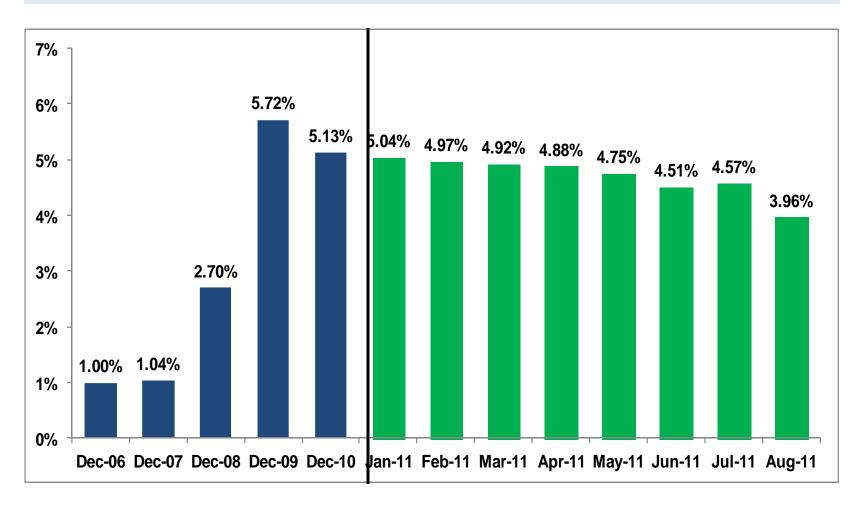


Capitalization deposit to be collected based on semi-annual insured share adjustment

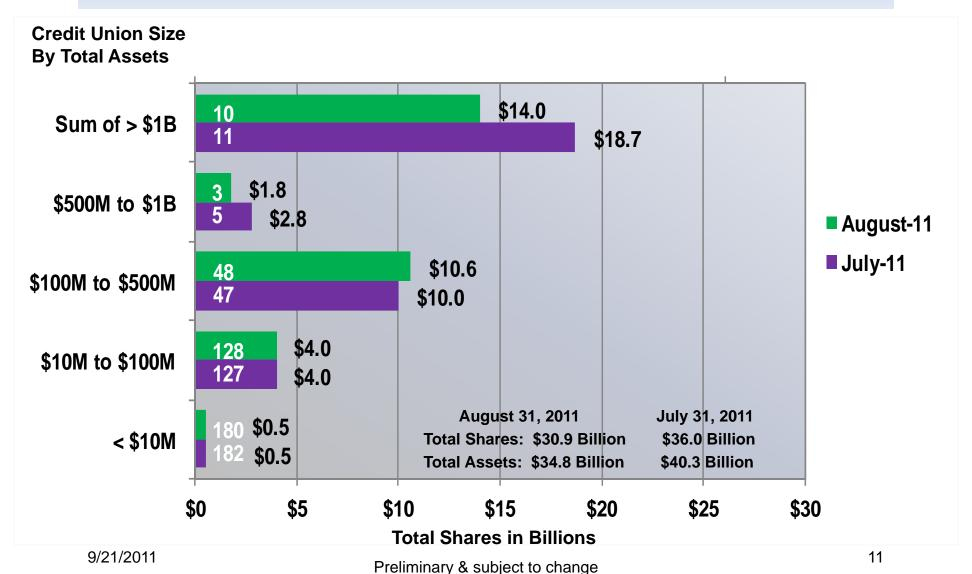
Number of Problem Credit Unions CAMEL Code 4/5 FY 06 – FY 11



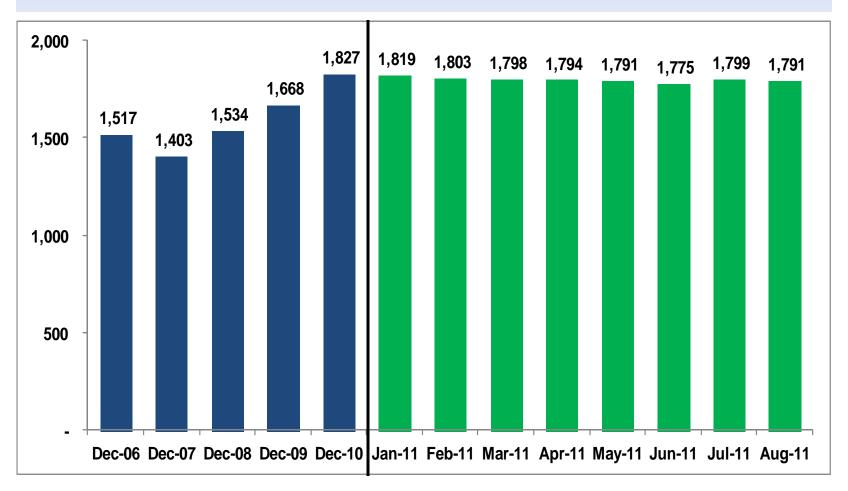
Percent of CAMEL Code 4/5 Shares to Total Insured Shares FY 06 – FY 11



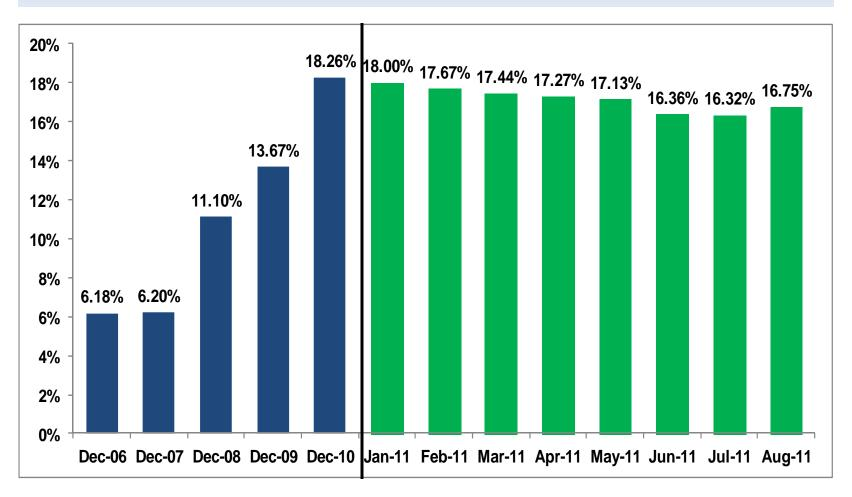
CAMEL Code 4/5 Comparison July 31, 2011 to August 31, 2011



Number of CAMEL Code 3 Credit Unions FY 06 – FY 11

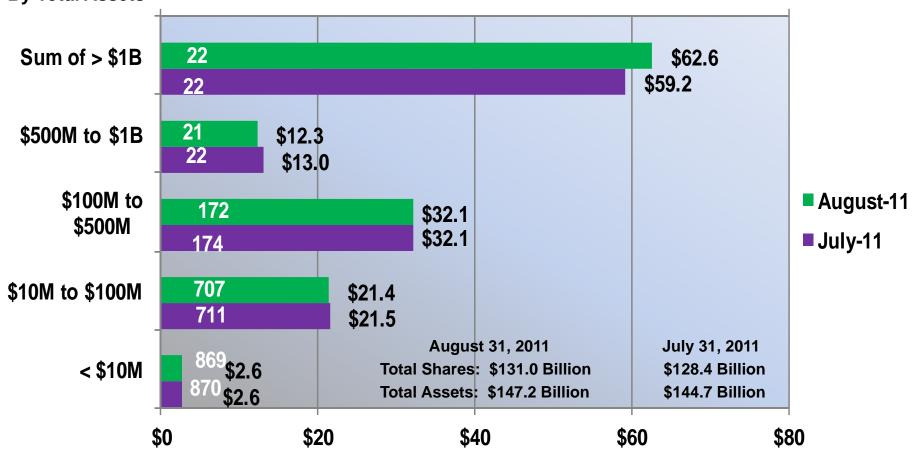


Percent of CAMEL Code 3 Shares to Total Insured Shares FY 06 – FY 11



CAMEL Code 3 Comparison July 31, 2011 to August 31, 2011

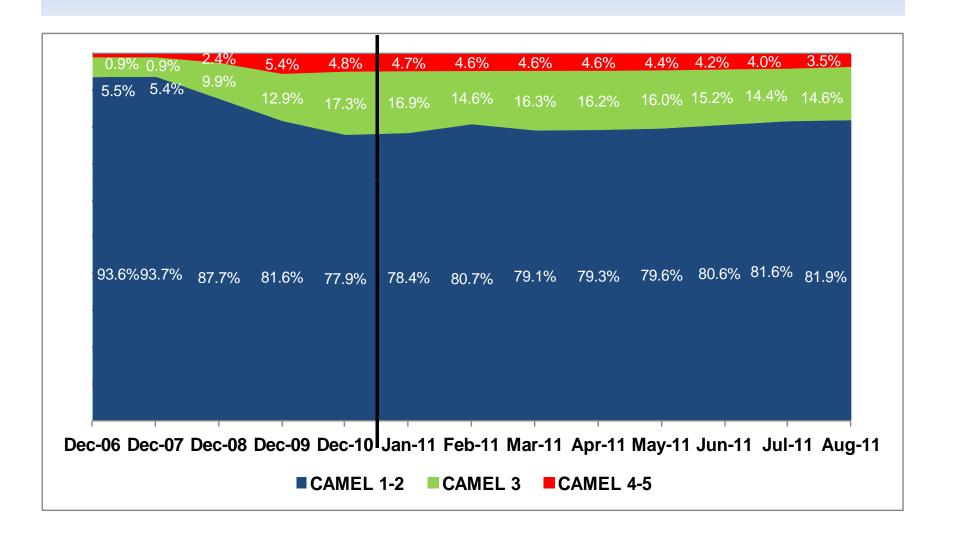
Credit Union Size By Total Assets



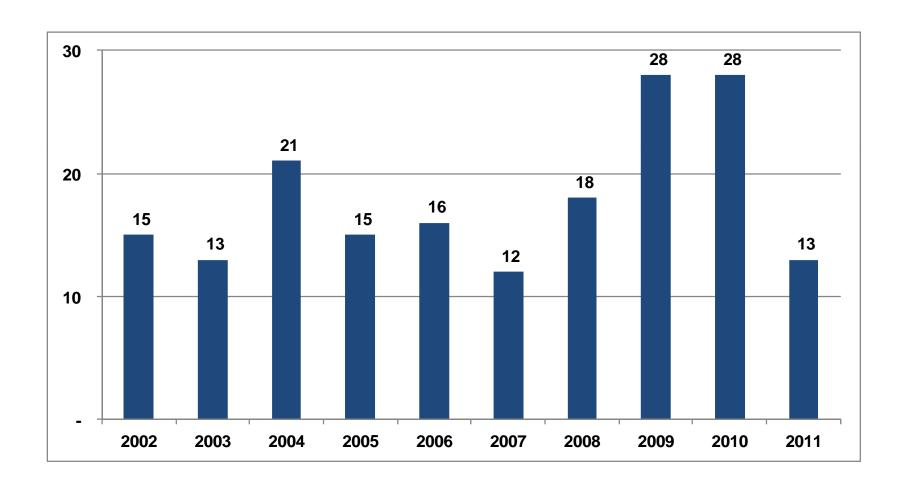
Total Shares in Billions

9/21/2011

Distribution of Assets in CAMEL Codes



Number of Credit Union Failures FY 02 – FY 11



TEMPORARY CORPORATE CREDIT UNION STABILIZATION FUND

PRELIMINARY & UNAUDITED BALANCE SHEETS As of August 31, 2011

ASSETS	August 2011		July 2011		
INTRAGOVERNMENTAL					
Fund Balance with Treasury	\$	500,000	\$	500,157	
Investments in U.S. Treasury Securities, Net		382,060,902		3,876,089,000	
Total Intragovernmental Assets		382,560,902		3,876,589,157	
PUBLIC					
Accounts Receivable Due from AMEs		5,682,388,677		39,751,148	
Total Public Assets		5,682,388,677		39,751,148	
TOTAL ASSETS	\$	6,064,949,579	\$	3,916,340,305	
LIABILITIES					
INTRAGOVERNMENTAL					
Borrowings from U.S. Treasury	\$	3,500,000,000	\$	3,500,000,000	
Accounts Payable - Interest Expense on Borrowings		553,767		63,288	
Total Intragovernmental Liabilities		3,500,553,767		3,500,063,288	
PUBLIC	·	_			
Reserve for TCCUSGP		6,365,500,000		6,365,500,000	
Accounts Payable		2,140,836,310		91,127	
Total Public Liabilities		8,506,336,310		6,365,591,127	
TOTAL LIABILITIES		12,006,890,077		9,865,654,415	
NET POSITION					
Cumulative Results of Operations		(5,941,940,498)		(5,949,314,110)	
Total Net Position		(5,941,940,498)		(5,949,314,110)	
TOTAL LIABILITIES AND NET POSITION	\$	6,064,949,579	\$	3,916,340,305	

TEMPORARY CORPORATE CREDIT UNION STABILIZATION FUND

PRELIMINARY & UNAUDITED STATEMENTS OF NET COST For the Period Ending August 31, 2011

	For the Period of August 2011		 he Period of July 2011	2011 YTD	
GROSS COSTS					
Interest Expense	\$	490,479	\$ 63,288	\$	553,767
Operating Expense		435,963	284,255		4,224,362
Total Gross Costs		926,442	 347,543		4,778,129
LESS EARNED REVENUES					
Interest Revenue - Investments		39,032	21,879		182,289
Guaranty Fee Revenue - TCCULGP		615,754	595,905		5,229,499
Guaranty Fee Revenue - NGNs		7,645,269	7,653,027		47,560,656
Total Earned Revenues		8,300,055	8,270,811		52,972,444
TOTAL NET COST OF OPERATIONS	\$	(7,373,613)	\$ (7,923,268)	\$	(48,194,315)



This presentation is available to the public at:

www.ncua.gov

By clicking Credit Union Data

Then clicking NCUSIF Information

Then clicking NCUSIF Statements