

NCUSIF and TCCUSF Statistics JUNE 30, 2011

(Preliminary/Unaudited)

Mary Ann Woodson
Chief Financial Officer
National Credit Union Administration

AGENDA

I. NCUSIF

II. TCCUSF

7/20/2011

NCUSIF Revenue and Expense June 30, 2011

(Preliminary & Unaudited)

(In Millions)

		June				YTD		YTD
	A	ctual	Budgeted		Actual		Budgete	
Gross Income:								
Investment Income	\$	18.8	\$	19.1	\$	114.1	\$	114.6
Other Income		-		-		0.2		0.2
Less Expenses:								
Operating Expense		11.2		11.7		63.3		69.1
Insurance Loss Expense		2.8		54.2		6.2		325.0
Net Income (Loss)	\$	4.8	\$	(46.8)	\$	44.8	\$	(279.3)

Insurance Loss Expense And Changes to the Reserves June 30, 2011

(Preliminary & Unaudited)

(In Millions)

	June	Year-to-Date
Beginning Reserve Balance	\$ 1,161.3	\$ 1,225.2
Insurance Loss Expense	2.8	6.2
Less Charges for Assisted Mergers	0.3	1.2
Less Transfer to AMAC	-	66.4
Ending Reserve Balance	\$ 1,163.8	\$ 1,163.8

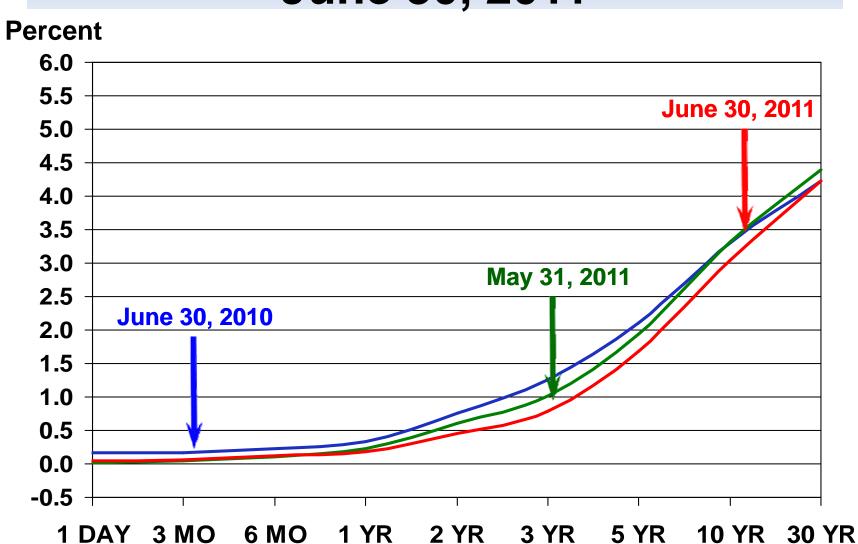
NCUSIF Deconsolidation of Asset Management Estates Balance Sheet Presentation

(Preliminary & Unaudited)

(In Millions)

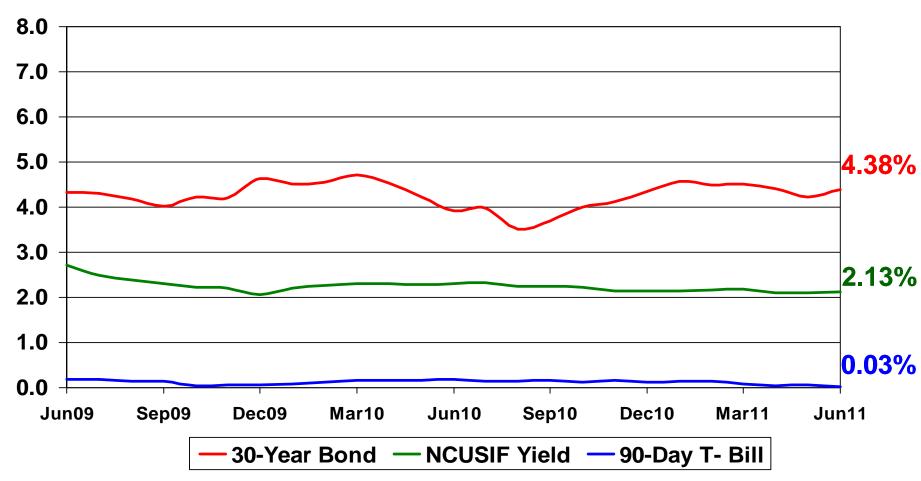
CONSOLIDATED VIEW - FASB			D	ec 2010
Recoveries from Liquidated Credit Unions			\$	164.7
Liquidation Claims				25.2
Net Expected Recovery from Liq. CUs			\$	139.5
DECONSOLIDATED VIEW - FASAB	Jun	e 2011	D	ec 2010
Receivables from AMEs, Net	\$	130.9	\$	143.3
AMAC Reserve		7.8		3.8
Net Expected Recovery from Liq. CUs	\$	123.1	\$	139.5

Treasury Yield Curve June 30, 2011



Yield Comparisons June 30, 2011

Percent

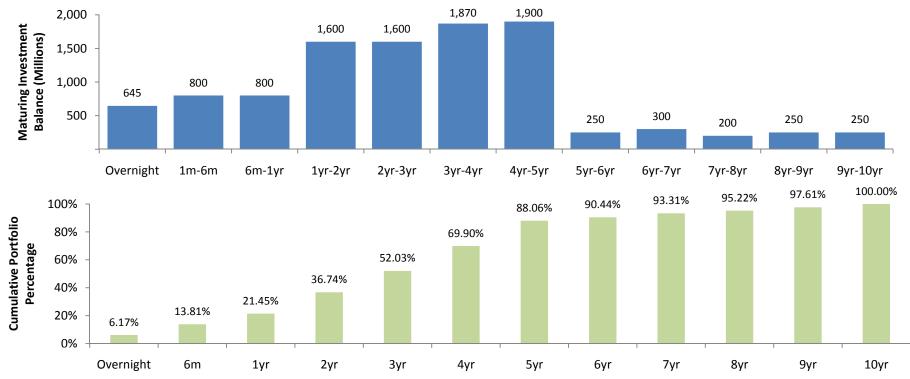


SIF Portfolio June 30, 2011

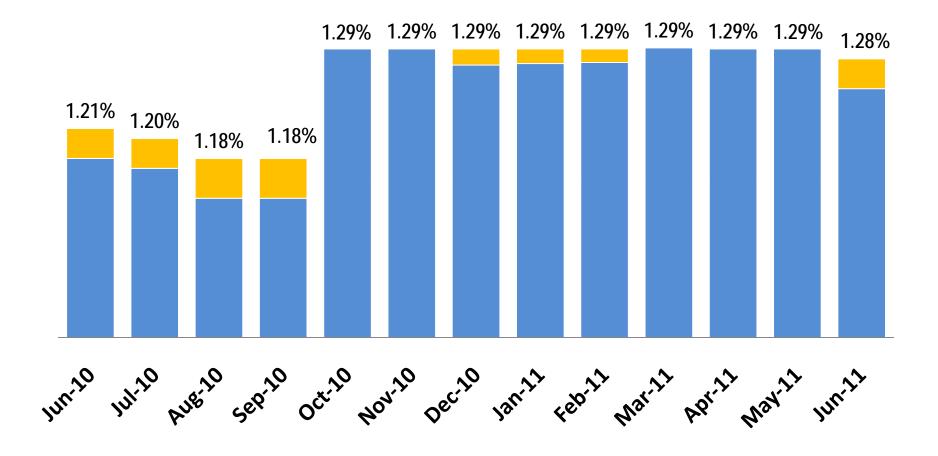
Investment Balance: \$10.52 Billion Weighted Average Life: 3.09 years

Weighted Average Yield: 2.13%

Maturity Schedule:



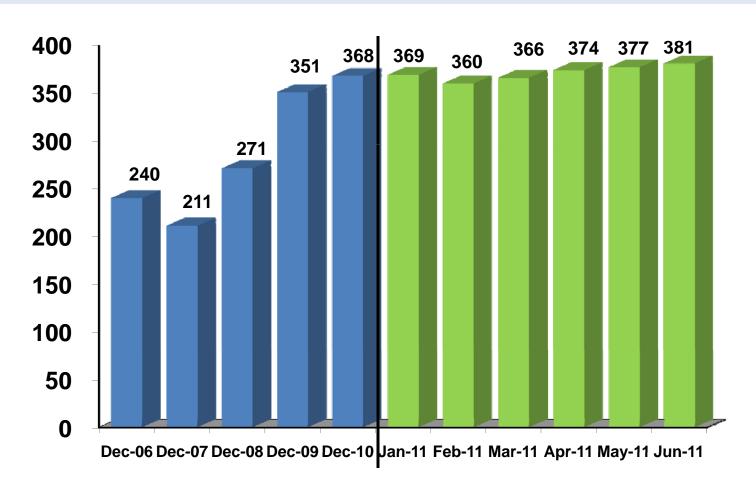
NCUSIF Equity Ratio



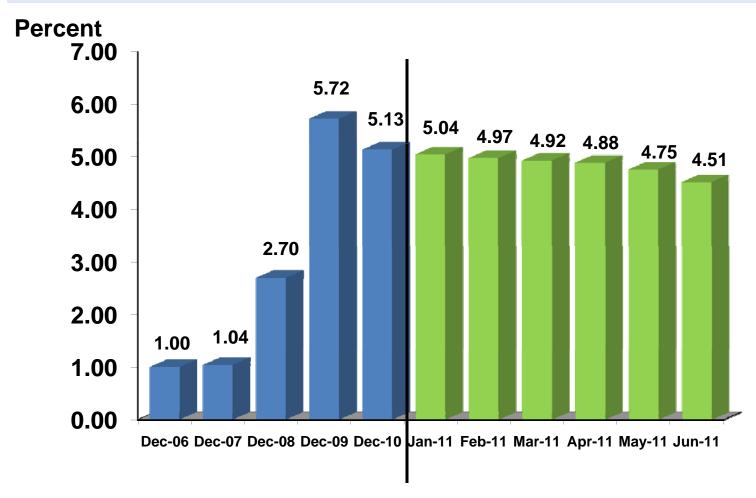
Capitalization deposit to be collected based on semi-annual insured share adjustment

7/20/2011

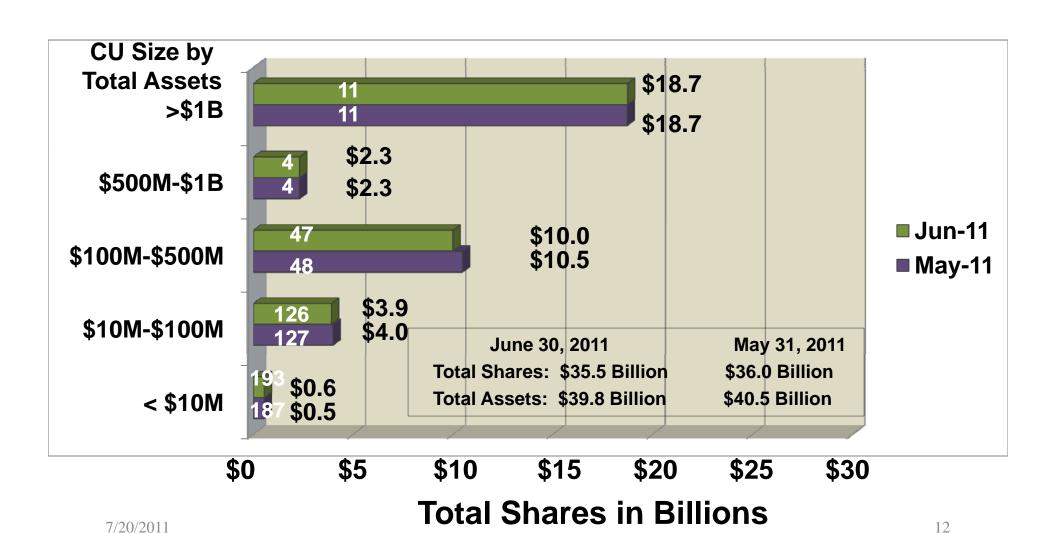
Number of Problem Credit Unions CAMEL Code 4/5 FY 06 – FY 11



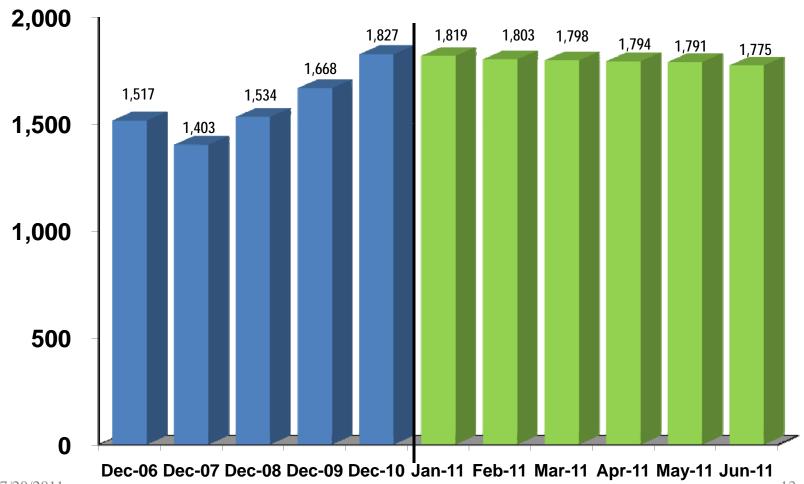
Percent of CAMEL Code 4/5 Shares to Total Insured Shares FY 06 – FY 11



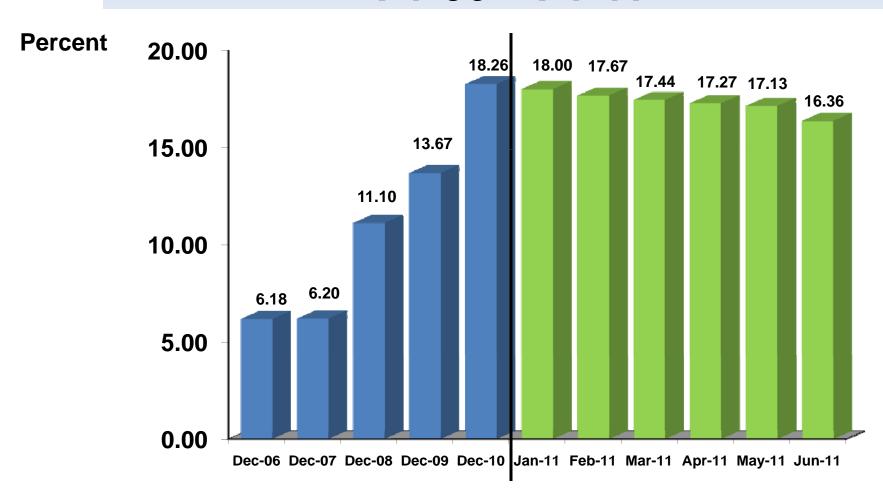
CAMEL Code 4/5 Comparison May 31, 2011 to June 30, 2011



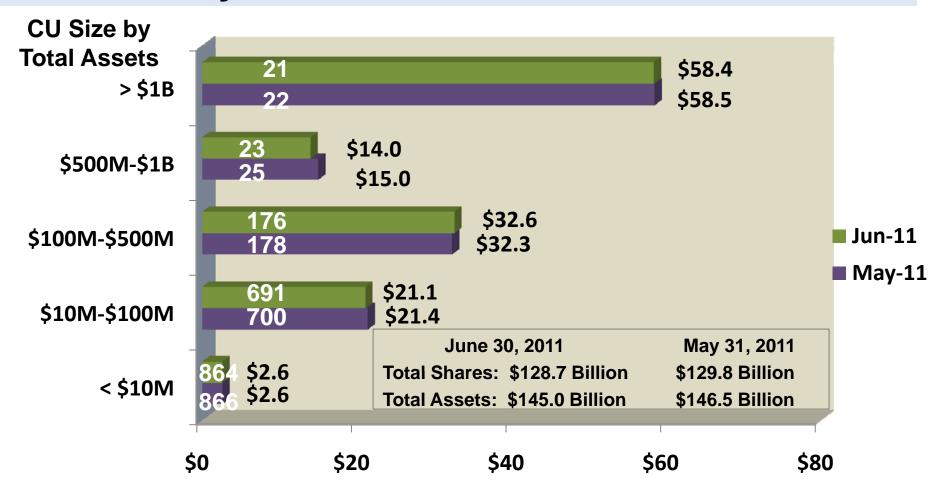
Number of CAMEL Code 3 Credit Unions FY 06 – FY 11



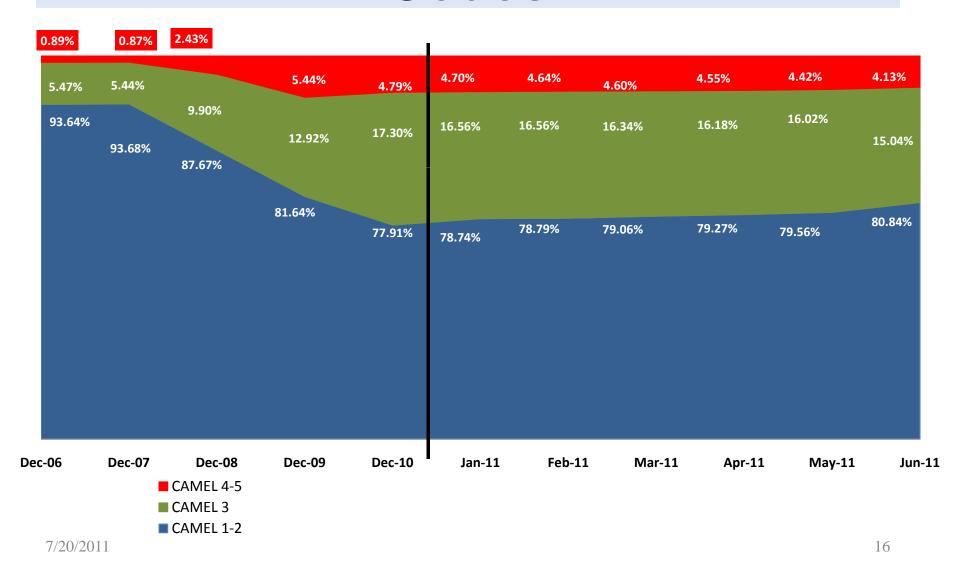
Percent of CAMEL Code 3 Shares to Total Insured Shares FY 06 – FY 11



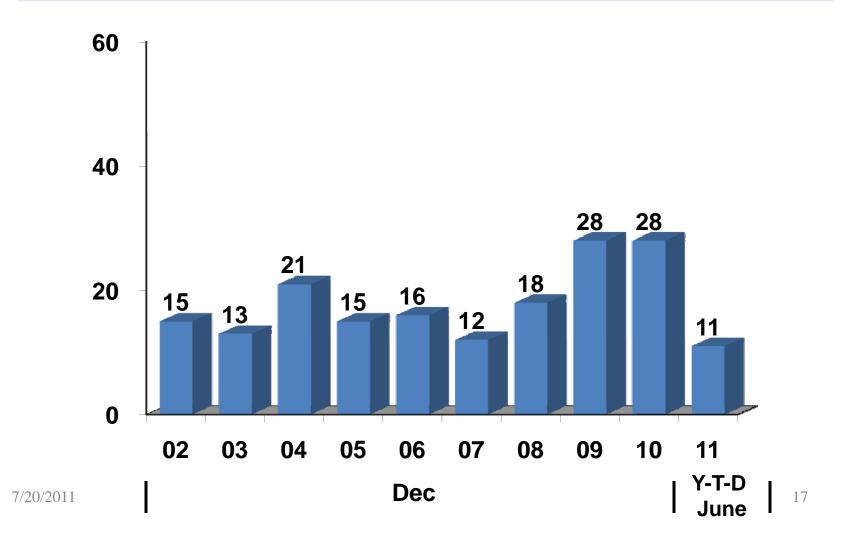
CAMEL Code 3 Comparison May 31, 2011 to June 30, 2011



Distribution of Assets in CAMEL Codes



Number of Credit Union Failures FY 02 – FY 11



TEMPORARY CORPORATE CREDIT UNION STABILIZATION FUND

PRELIMINARY & UNAUDITED BALANCE SHEETS As of June 30, 2011 and May 31, 2011

ASSETS		June 2011		May 2011
INTRAGOVERNMENTAL Fund Balance with Treasury	\$	4,033,486	\$	358,490
Investments in U.S. Treasury Securities, Net	Ψ	366,023,000	Ψ	398,125,001
Total Intragovernmental Assets		370,056,486		398,483,491
PUBLIC				
Accounts Receivable Due from AMEs		38,206,135		2,469,651
Total Public Assets		38,206,135		2,469,651
TOTAL ASSETS	\$	408,262,621	<u>\$</u>	400,953,142
LIABILITIES PUBLIC				
Reserve for TCCUSGP	\$	6,365,500,000	\$	6,365,500,000
TOTAL LIABILITIES		6,365,500,000		6,365,500,000
NET POSITION				
Cumulative Results of Operations		(5,957,237,379)		(5,964,546,858)
Total Net Position		(5,957,237,379)		(5,964,546,858)
TOTAL LIABILITIES AND NET POSITION	\$	408,262,621	<u>\$</u>	400,953,142

TEMPORARY CORPORATE CREDIT UNION STABILIZATION FUND

PRELIMINARY & UNAUDITED STATEMENTS OF NET COST For the Periods of June 30 and May 31, 2011

	For the Period of June 2011		For the Period of May 2011		2011 YTD	
GROSS COSTS						
Operating Expense	\$	519,723	\$	447,850	\$	3,504,144
Total Gross Costs		519,723		447,850		3,504,144
LESS EARNED REVENUES						
Interest Revenue - Investments		7,348		7,833		121,379
Guaranty Fee Revenue - TCCULGP		615,754		595,891		4,017,840
Guaranty Fee Revenue - NGNs		7,206,104		6,897,218		32,262,360
Total Earned Revenues		7,829,206		7,500,942		36,401,579
TOTAL NET COST OF OPERATIONS	\$	(7,309,483)	\$	(7,053,092)	\$	(32,897,435)



This presentation is available to the public at:

www.ncua.gov

By clicking Credit Union Data

Then clicking NCUSIF Information

Then clicking NCUSIF Statements